

# The Use of 2205 Duplex Stainless Steel for Pharmaceutical and Biotechnology Applications



The Use of 2205 Duplex Stainless Steel for
Pharmaceutical and Biotechnology Applications
First edition 2011 © IMOA 2011
ISBN 978-1-907470-25-7

Published by the International Molybdenum Association (IMOA), London, UK www.imoa.info, info@imoa.info

Prepared by Dr. Jim Fritz, TMR Stainless, Pittsburgh, PA, USA

Designed by circa drei, Munich, Germany

#### **Table of Contents**

Materials of Construction	3
What is 2205 Duplex Stainless Steel?	3
Corrosion Properties Pitting Resistance Stress Corrosion Cracking Rouging	4 4 4 4
Fabrication Properties	5
Electropolishing of Duplex Stainless Steel	6
Specifications and Quality Control Standards	6
References	7

The International Molybdenum Association (IMOA) has made every effort to ensure that the information presented is technically correct. However, IMOA does not represent or warrant the accuracy of the information contained in this handbook or its suitability for any general or specific use. The reader is advised that the material contained herein is for information purposes only; it is not intended as a substitute for any person's procedures, and should not be used or relied upon for any specific or general application without first obtaining competent advice. IMOA, its members, staff and consultants specifically disclaim any and all liability or responsibility of any kind for loss, damage, or injury resulting from the use of the information contained in this publication. ASTM's and EN international specifications were used predominantly in this publication; however, material specifications may vary among countries.

Cover photo: A clean room with stainless steel equipment ©istockphoto.com/xxapril

### **Materials of Construction**

The hygienic requirements for the pharmaceutical and biotechnology industries are relatively high and the materials of construction for processing vessels and piping systems must demonstrate outstanding corrosion resistance and cleanability to ensure the purity and integrity of the drug product. Materials must be capable of withstanding the temperature, pressure, and corrosive nature of the production environments as well as all sanitizing and cleaning procedures. In addition, candidate materials must have good weldability and must be capable of meeting the industry's surface finish requirements.



The primary material of construction for processing equipment in the pharmaceutical and biotechnology industries is Type 316L (UNS S31603, EN 1.4404) austenitic stainless steel. The corrosion resistance, weldability, electropolishing properties, and availability of the 316L grade make it an ideal candidate for most pharmaceutical applications. Although Type 316L performs well in many process environments, users are continually looking to enhance the properties of Type 316L through judicious selection of special 316L chemical compositions and the use of enhanced production processes such as electroslag remelting (ESR).

When process environments are too aggressive for Type 316L, users have either accepted the increased maintenance costs of a 316L system or moved to more highly alloyed 6% Mo super austenitic stainless steels such as AL-6XN® (UNS N08367) or 254 SMO® (UNS S31254, EN 1.4547). Recently the biotechnology industry has recognized the benefits of constructing processing equipment from Type 2205 (UNS S32205, EN 1.4462) duplex stainless steel.

Note: AL-6XN $^{\otimes}$  is a trademark of ATI Properties, Inc. and 254SMO $^{\otimes}$  is a trademark of Outokumpu Stainless

Figure 1. Pharmaceutical R&D vessel fabricated from 10 gauge 2205 duplex stainless steel sheet and 3/16 inch (4.8 mm) thick 2205 plate. Product contact surfaces were electropolished to an ASME BPE – SF4 finish. (Courtesy of Genentech)

### What is 2205 Duplex Stainless Steel?

Type 316L stainless steel has a microstructure that consists of austenite phase and a very small volume of ferrite phase. This is achieved primarily by adding sufficient nickel to the alloy to stabilize the austenite phase. The nickel content of wrought 316L stainless steels is typically in the range of 10-11%. Duplex stainless steels have a chemical composition that is adjusted to produce a microstructure that consists of approximately equal parts ferrite and austenite phases (Figure 2). With 2205 duplex stainless steel this is accomplished by reducing the nickel content to about 5% and adjusting the manganese and nitrogen additions to yield approximately 40-50% ferrite. The chemical composition of the 2205 grade is balanced so that the austenite and ferrite phase have about equal corrosion resistance. The term "duplex" stainless steel refers to the dual austenite/ferrite microstructure.

The increased nitrogen content and fine-grained microstructure of 2205 duplex stainless steel result in higher strength levels than those of common austenitic grades such as Types 304L and 316L stainless steel. In the solution annealed condition the 2205 grade has about double the yield strength of Type 316L. Depending on the design code used in the construction of the processing facility, this higher strength can result in much higher allowable stresses for the 2205 grade. In many applications this allows the reduction of the wall thickness resulting in reduced weight and cost savings.



(A) Magnification  $\approx 200X$ 



(B) Magnification ≈ 400X

Figure 2. (A) Microstructure of a wrought Type 316L stainless steel showing austenite grains and an occasional ferrite stringer. (B) Microstructure of a wrought Type 2205 duplex stainless steel showing roughly equal amounts of austenite (light phase) and ferrite (dark phase).

Grade	UNS No.	C	Mn	Р	S	Si	Cr	Ni	Мо	N
316L	S31603	0.03	2.00	0.045	0.030	0.75	16.0-18.0	10.0-14.0	2.0-3.0	0.10
2205	S32205	0.03	2.00	0.030	0.020	1.00	22.0-23.0	4.5-6.5	3.0-3.5	0.14-0.20

Table 1. Comparison of chemical composition ranges for Type 316L and 2205 stainless steel based on ASTM A 240 requirements\*.

\* Maximum unless range is indicated

Table 2. Comparison of the mechanical properties of solution-annealed, dual-certified Type 316/316L and 2205 stainless steel according to ASTM A240\*.

Grade	UNS No.	Tensile Strength		Yield Strength		Elongation	Hardness, max	
		Ksi	МРа	Ksi	МРа		Brinell	Rockwell
316/316L**	S31603	75	515	30	205	40%	217	95 HR <sub>B</sub>
2205	S32205	95	655	65	450	25%	293	31 HR <sub>C</sub>

\* Minimum unless otherwise indicated

\*\* Strength minimum for dual-certified 316/316L; the 316L-only certified grade would have even lower minimum strength requirements

### **Corrosion Properties**

#### **Pitting Resistance**

The most common type of corrosion with stainless steel in pharmaceutical and biotechnology applications is pitting in chloride-bearing environments. The increased levels of Cr, Mo, and N in 2205 stainless steel provide substantially better pitting and crevice corrosion resistance than that of 316L. The relative pitting resistance of a stainless steel can be determined by measuring the temperature required to produce pitting (critical pitting temperature) in a standardized test solution such as 6% ferric chloride. As shown in Figure 3, 2205 has a critical pitting temperature (CPT) between that of Type 316L and 6% Mo super austenitic stainless steels. It should be noted that the CPTs measured in a ferric chloride solution provide a reliable ranking of the relative chloride pitting resistance, but should not be used to predict the critical pitting temperature in other chloride-bearing environments.

#### Stress-Corrosion Cracking

At temperatures above 150°F (60°C) the combination of tensile stresses and chlorides can readily crack the 316L grade. This catastrophic mode of attack is termed chloride stress-corrosion cracking (SCC) and must be considered when choosing materials for hot process streams. Type 316L should be avoided for applications involving chlorides and temperatures of 150°F (60°C) and higher. As shown in **Figure 4**, 2205 duplex stainless steel resists SCC in simple salt solutions up to temperatures of at least 250°F (120°C).

#### Rouging

Stainless steels exposed to high purity water environments can show a thin surface stain or deposit termed rouge or rouging (**Figure 5**). This staining consists

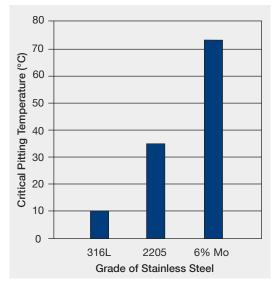


Figure 3. Comparison of the critical pitting temperatures measured in a 6% FeCl<sub>3</sub> test solution. (Plotted from data reported in reference 1)

predominantly of ferric oxide or hydroxide particles which can have a variety of colors, including shades of red, gold, blue, gray and dark brown. The cause of rouge is not well understood and material variables such as the specific grade of stainless steel and surface finish can influence the formation of rouge.

In the pharmaceutical and biotechnology industries, clean steam environments and high purity water environments encountered in water-for-injection (WFI) systems often show rouge formation. Components such as distillation units, storage tanks, process vessels, pumps, valves, and piping can all be affected. Because of possible product contamination, heavily rouged surfaces require cleaning which can be expensive and time consuming. It is therefore, important that candidate materials for pharmaceutical and biotechnology applications be at least as resistant to rouge formation as the Type 316L grade. There has been a systematic investigation of rouging that included both 316L stainless steel and 2205 duplex stainless steel (3, 4). Based on this investigation, the 2205 grade is at least as resistant to rouging as the 316L grade.




Figure 5. Split stainless steel tubing showing a goldcolored (A) and dark gray colored (B) rouge accumulation on the inside diameter.

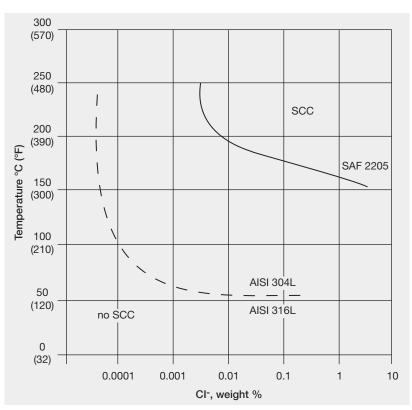


Figure 4. Comparison of the chloride stress corrosion cracking thresholds for Type 316L and 2205 duplex stainless steel. (After reference 2, Sandvik's online 2205 data sheet)

### **Fabrication Properties**

In many respects, fabrication with 2205 duplex stainless steel is similar to the fabrication with 316L stainless steel. However, there are some important differences. Cold forming operations must take into account the higher strength and increased work hardening properties of duplex stainless steel. Higher load capacity may be required of forming equipment, and during forming operations the 2205 grade will show higher spring-back than the standard austenitic grades. The increased strength also makes the 2205 grade more difficult to machine than Type 316L. Detailed guidelines on the fabrication of duplex stainless steel can be found in the brochure *Practical Guidelines for the Fabrication of Duplex Stainless Steel* by IMOA.

The same welding methods used with Type 316L can be used for joining 2205 duplex stainless steel. However, heat input and interpass temperatures must be closely controlled to maintain desired austeniteferrite ratios and avoid precipitation of undesirable intermetallic phases. A small amount of nitrogen in the welding gas can be beneficial in avoiding these problems. When qualifying a duplex stainless steel weld procedure, it is common practice to evaluate the austenite-ferrite ratio using either a ferrite gage or a metallographic examination. The ASTM A 923 test methods are typically used to verify the absence of undesirable intermetallic phases.



Figure 6. Automatic orbital welding of stainless steel tubing (Courtesy of Arc Machines, Inc.)

The recommended weld filler is ER2209 (UNS S39209, EN 1600) and welds without filler (autogenous welds) are only recommended if the weld can be solution annealed after welding to restore the corrosion properties. Solution annealing is accomplished by heating to a minimum temperature of 1900°F (1040°C) followed by rapid cooling. Duplex stainless steels such as 2205 show lower penetration and fluidity than 316L, which can result in lower welding speeds. The reduced penetration of the 2205 grade can require a modification of the joint geometry. To achieve full penetration, the 2205 geometries may require wider joint angles, larger root gaps, and smaller root lands than 316L. If the welding equipment can accommodate the use of a filler wire, orbital welds for joining 2205 tubes can be made using 2209 filler wire. As an alternative to filler wire, an appropriate over-alloyed consumable insert can be used. **Table 3** summarizes insert materials used to join 2205 tubing. Additional guidance on welding of duplex stainless steel pipe and tube can be found in Reference (5).

#### Table 3. Consumable insert materials used to join 2205 tubing

Insert Materials	Specific Alloys and Grades
NiCrMo Alloys	UNS - N06625, N10276, N06022 (EN - 2.4856, 2.4819, 2.4602)
6% Mo Grades	UNS - N08367, S31254, N08926 (EN - NA., 1.4547, 1.4529)
Super Duplex Stainless Steels	UNS - S32750, S32760 (EN - 1.4410, 1.4501)

### **Electropolishing of Duplex Stainless Steel**



Figure 7. Electropolished 2205 plate (Sample provided by DCI, Inc.)

Many pharmaceutical and biotechnology applications require product contact surfaces to be electropolished. The ability to achieve a high quality electropolished surface is, therefore, an important material characteristic. The 2205 grade can be electropolished to a smoothness of 15 micro-inches (0.38 micro-meters) or smoother, which meets or exceeds the surface finish requirements for electropolished surfaces in the ASME BPE Standard (6). Although 2205 duplex stainless steel can readily meet the pharmaceutical and biotechnology industry's surface finish requirements, an electropolished 2205 surface is not as bright and lustrous as an electropolished 316L surface. This difference is due to the tendency for slightly higher metal dissolution rates in the ferrite phase compared to the austenite phase during electropolishing.

### **Specifications and Quality Control Standards**

The 2205 grade is covered in various North American and European industry and government standards. There currently are two variations of the 2205 grade listed in ASTM A 240, S31803 and S32205. The S32205 grade requires slightly higher minimum levels of Cr, Mo, and N but is still within the chemical composition range of S31803. It was developed to address the potential loss of corrosion and toughness properties in the heat affected zone (HAZ) of some S31803 welds. Because of this, it is recommended that users specify the S32205 grade. If product specifications require the use of the S31803 designation, sometimes required because of its coverage in the ASME code, users should require all S31803 products have a composition that also meets requirements for the S32205 designation to obtain the expected consistency of properties.

Table 4 summarizes important ASTM product and quality control standards for the 2205 grade, and Table 5 lists some relevant international standards for duplex stainless steel. The 2205 grade is included in the most recent edition of the ASME BPE-2009 Standard. The duplex stainless steels also have coverage in the API 650 Standard, which specifies the design, materials, fabrication, erection, and testing requirements for vertical, cylindrical, aboveground tanks.

#### Table 4. Summary of ASTM product and quality control standards for 2205 duplex stainless steel

Product Form	Relevant ASTM Specification
Forged Pipe Flanges & Fittings	A 182 – Forged or Rolled Alloy and Stainless Steel Pipe Flanges, Forged Fittings, and Valves and Parts for High Temperature Service
Plate, Sheet, & Strip	A240 – Chromium and Chromium-Nickel Stainless Steel Plate, Sheet, and Strip for Pressure Vessels and for General Applications
Seamless & Welded Sanitary Tubing	A 270 – Seamless and Welded Austenitic and Ferritic/Austenitic Stainless Steel Sanitary Tubing
Bar & Shapes	A 276 – Stainless Steel Bars and Shapes
Seamless & Welded Tubing	A 789 – Seamless and Welded Ferritic/Austenitic Stainless Steel Tubing for General Service
Seamless & Welded Pipe	A 790 – Seamless and Welded Ferritic/Austenitic Stainless Steel Pipe
Pipe Fittings	A 815 – Wrought Ferritic, Ferritic/Austenitic, Martensitic Stainless Steel Piping Fittings
Welded Pipe	A 928 – Ferritic/Austenitic (Duplex) Stainless Steel Pipe Electric Fusion Welded with Addition of Filler Metal
Castings	A 890 – Standard Specification for Castings, Iron-Chromium-Nickel-Molybdenum Corrosion-Resistant, Duplex (Austentitic/Ferritic) for General Application
	A 995 – Standard Specification for Castings, Austenitic-Ferritic (Duplex) Stainless Steel, for Pressure-Containing Parts
Quality Control	A 923 – Detecting Detrimental Intermetallic Phase in Duplex (Austenitic/Ferritic) Stainless Steels
Corrosion Testing	G 48 – Standard Test method for Pitting and Crevice Corrosion Resistance of Stainless Steels and Related Alloys by Use of Ferric Chloride Solution

#### Table 5. Applicable European material standards

EN 10028-7	Flat products for pressure purposes – Stainless steel
EN 10088-2	Stainless steels - Corrosion resisting sheet/plate/strip for general and construction purposes
EN 10088-3	Stainless steels – Corrosion resisting semi-finished products/bars/rods/wire/sections for general and construction purposes
EN 10217-7	Welded steel tubes for pressure purposes - Stainless steel tubes
EN 10272	Stainless steel bars for pressure purposes
EN 10296-2	Welded circular steel tubes for mechanical and general engineering purposes – Stainless steel tubes
VdTÜV WB 418	Ferritisch-austenitischer Walz- und Schmiedestahl, 1.4462
Norsok M-CR 630, MDS D45	Piping material data sheets for duplex stainless steel

## References

**Recommended reading:** *Practical Guidelines for the Fabrication of Duplex Stainless Steels*, IMOA, second edition, 2009. This brochure can be downloaded from www.imoa.info or ordered as hard copy from info@imoa.info.

- 1 High Performance Stainless Steels, Nickel Development Institute, Reference Book Series No. 11 021, 2000.
- 2 SAF 2205 Data Sheet, Sandvik Materials Technology, 2009.
- 3 Project Rouge II, Troels Mathiesen and Jan Elkjaer Frantsen editors, Force Institute, 2001.
- 4 Troels Mathiesen and Jan Elkjaer Frantsen, *Rouging of Stainless Steel In WFI Systems Examples and Present Understanding*, NACE Corrosion 2007, Paper No 193.
- 5 Guide for Welding Ferritic/Austentic Duplex Stainless Steel Piping and Tubing, AWS D10.18M/D10.18, 2008.
- 6 ASME BPE-2009, Bioprocessing Equipment, The American Society of Mechanical Engineers, October 20, 2009.

